# Letshego Group HY 2019 Results Presentation

Dumisani Ndebele Interim Group Chief Executive Officer 2 September 2019





# **Highlights**

Strategy update

Assessing and Managing our Social Impact

Financial and Business Review

# Financial fundamentals remain strong in a challenging operating and trading environment Letshego

### Financial highlights

	FY 18	HY 19	HY 18	% Change	
Interest Income (BWPbn)	2.718	1.512	1.222	24	
Impairment Provision (BWPmn)	361	117	108	8	<b>V</b>
Profit After Tax (BWPmn)	510	364	370	(2)	<b>V</b>
Cost to Income Ratio	42%	41%	40%	(1)	
Return on Equity	12.2%	17%	18%	(1)	<b>V</b>
Gross Advances to Customers (BWPbn)	9.5	15.0	8.7	7	
Capital Adequacy Ratio	35%	38%	39%	1	<b>V</b>
Earnings Per Share (thebe)	20.7	15.4	15.6	(1)	_

### **Key points:**

#### **Portfolio Quality**

Loan Loss Ratio 2.5% (2018 : 2.6%)

#### **Loan Growth**

Gross advances growth 15% (2018 : 12%)

#### **Profitability**

• Effective tax rate: 39% (2018: 37%)

# We have retained our market share in our key markets



### Operational highlights

**11** countries

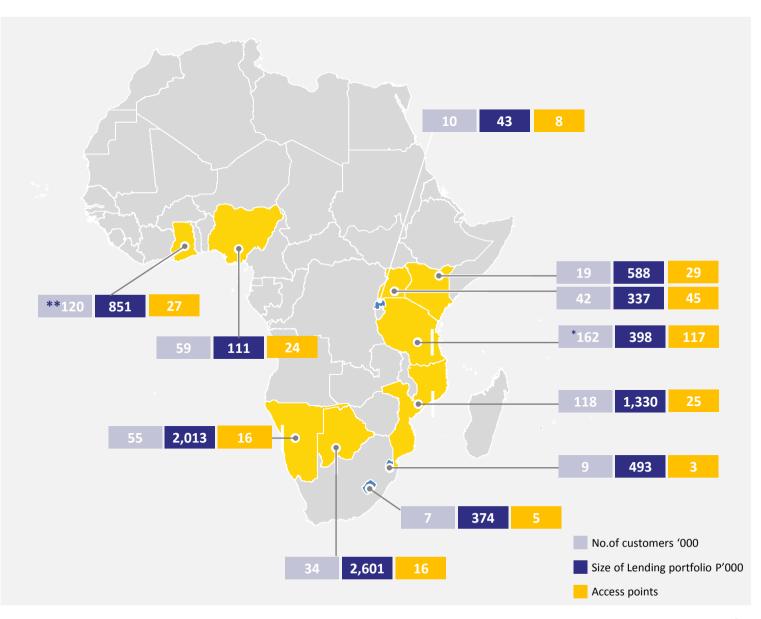
1,902 employees

**315** customer access points

**387k** borrowers

250k savers

**637k** customers in total



<sup>\*</sup> Tanzania includes LBT and Faidika

<sup>\*\*</sup> Excludes Ghana mobile loans



Highlights

# **Strategy update**

Assessing and Managing our Social Impact

Financial and Business Review

# Update on changes in governance, executive leadership and corporate strategy



**Group** management



- CEO permanent appointment expected in Q4 2019
- COO, CRO positions to be filled to strengthen C-suite
- Interim CEO and outgoing CFO will stay on until the end of the FY19 reporting cycle

**Board composition** 



- Four new Independent Non-Executive Directors (INEDs) to join the Board subject to NBFIRA approval
- New INEDs bring specialist skills in fintech, financial services and risk management

**Corporate strategy** 



- The Board remains committed to diversification at a geographic, business and customer solutions level
- A comprehensive review of all aspects of the Group has commenced and is expected to be completed in the second half of 2019
- This is may result in discontinuing business/ customer solutions that are not profit accretive

# Letshego is well positioned to deliver a satisfactory set of FY 2019 results



#### Financial fundamentals remain robust

- Group is well capitalised and profitable
- Effective tax rate is reducing
- Cost to income ratio is declining
- Underlying asset quality remains satisfactory

#### Deduction at Source (DAS) business remains core

#### Government

- Solution rationalisation and pricing review implemented to defend the loan book from increasing settlements rates in mature markets
- Higher payouts in Botswana following a double digit salary increase for civil servants in April 2019

#### **Non-Government**

 Portfolio growth flat pending improvement in the control environment and collection experience, which is targeted to be in place by H2, 2019

#### **Portfolio quality**

 Key markets: Botswana ,Mozambique and Namibia have a loan loss rate < 1%</li>

#### Savings conversion of DAS customers

- Cards channel has been pivotal in Mozambique and Namibia 's 90% contribution to retail savings
- Mozambique now has 41k depositors
- Retail deposits constitute one third of total deposits
- Attracting institutional deposits is no longer an area of focus




Highlights

Strategy update

**Assessing and Managing our Social Impact** 

Financial and Business Review



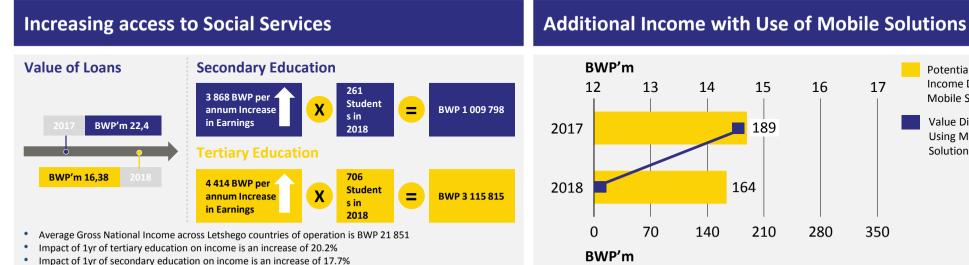


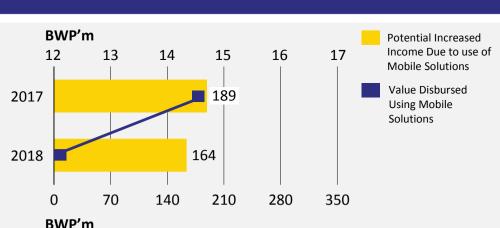
The focus of this Report is our overall approach to sustainable development, the outcomes of our activities and, the difference our activities make in the lives our stakeholders.



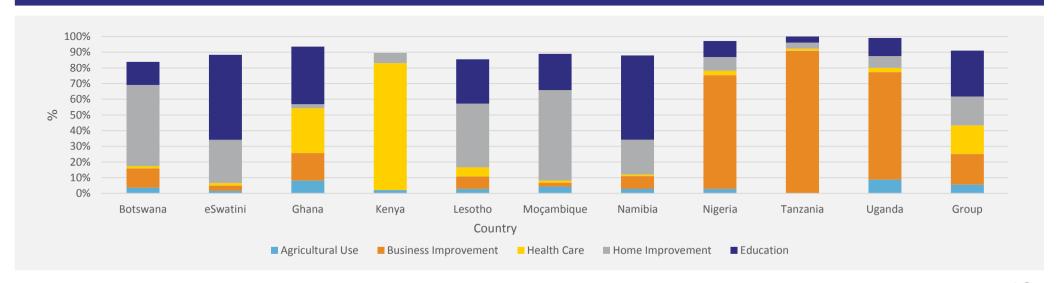
# There has been a significant improvement in the way we measure and report social impact







### **Summary of Productive Loan Use Type Per Country**



### Outlook



- The Group expects to finalise a strategic review of its operations focusing on geographic mix, market segments, customer solution lines and strategic partnerships in 2H 2019
- There is currently no appetite for any new acquisitions. All existing operations covered by strategy review
- FY 2019 Financial Targets
  - Cost to Income Ratio < 40%</li>
  - Effective Tax Rate < 40%</li>
  - Cost of Credit Risk below 3.5%
- Other FY 2019 areas of focus:
  - Credit scoring automation
  - Retail deposit mobilization and customer conversion
  - Asset quality vs asset growth
  - Balance sheet optimization
  - Diversification of funding sources
  - Debt:Equity
  - Dividend policy
  - Share buyback





Highlights

Strategy update

Assessing and Managing our Social Impact

**Financial and Business Review** 



Country	Net Advances to Customers in BWP mn	Deduction at Source	MSE	Informal	% of Book	Loan growth from prior period in BWP	Loan growth from prior period in local currency
Botswana	2,597	99%	1%	-	28%	12%	12%
Kenya	588	25%	75%	-	6%	(9)%	4%
Lesotho	374	100%	-	-	4%	0%	4%
Mozambique	1,328	100%	-	-	15%	18%	21%
Namibia	2,011	100%	-	-	22%	6%	7%
Nigeria	109	60%	40%	-	1%	55%	40%
Rwanda	43	3%	97%	-	0%	10%	(13%)
Swaziland	493	100%	-	-	5%	24%	25%
Tanzania	390	68%	32%	-	4%	(10%)	(12%)
Uganda	333	64%	36%	-	4%	20%	3%
Ghana	850	52%	1%	47%	9%	54%	104%
	9,116	87%	9%	4%	100%	12%	16%

# Underlying asset quality in key markets is satisfactory



#### **Asset Quality and Provisioning**

- The Group's cost of risk reduced from 2.6% (HY 2018) to 2.5% (HY 2019)
- Coverage Ratios have been maintained above 85% across all customer solutions
- Fully compliant with IFRS 9
- Recoveries experience continues to improve at a group level
- Tightening of affordability criteria has been introduced to address deterioration in mobile loan portfolio

Impairment Cost										
	FY 15	FY 16	FY 17	HY 18	HY 19					
Formal	2.1%	2.3%	1.8%	2.2%	1.4%					
MSE	4.3%	7.7%	10.4%	3.3%	3.2%					
Informal				13.0%	20.2%					
Group	2.3%	2.8%	3.1%	2.6%	2.5%					

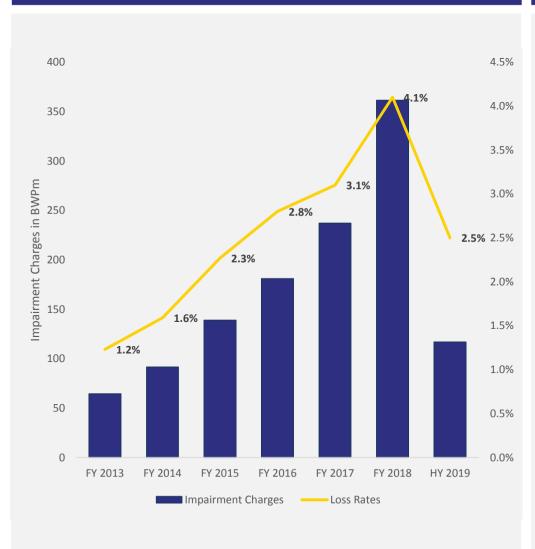
#### **Impairment Coverage > PAR 90**

	FY 15	FY 16	FY 17	HY 18	HY 19
Formal	36%	50%	65%	87%	92%
MSE *	128%	178%	101%	136%	88%
Informal				102%	120%
Group	51%	54%	70%	95%	109%

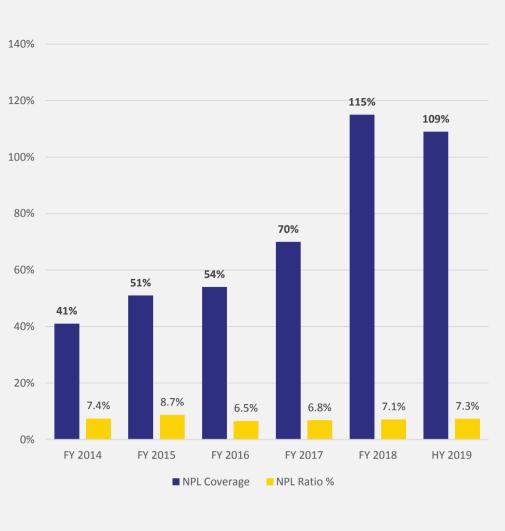
<sup>\*</sup>HY 18 Assumed 100% MSE LGD



#### **Impairment Charges & Loss Rates**



### **NPL Provision Adequacy**



# **Enhancements to our Credit Risk Management Framework** are at an advanced stage



#### **Focus areas**



- Design and discovery phase of credit scorecard ongoing. Credit scoring solution will assist in presanction and post sanction stages of loans and advances (Risk based Pricing, Application/Expert/Hybrid/Behavioral/Collections scorecards and settlement predictability)
- Operationally streamlining credit life-cycle processes across the group is expected to be complete in Q1 2020
- Training and development of our people on various aspects of the credit life-cycle processes is underway

# Diversification of the Group's funding mix has been positive for its debt maturity profile



#### **Funding**

- Rolled over/refinanced 8 out of 10 maturing credit lines
- Put in place 7 new funding lines and, drew down USD30mn
- Increased headroom under Security Sharing Agreement (SSA) to USD85mn (2018: USD45mn)

#### **Deposit Mobilisation**

- 30% of deposit book is retail deposits (2018: 20%)
- Mozambique continues to lead in deposit mobilization

#### **Deferred Maturity profile**

BWP1,440mn or 30% of total external borrowing maturing in < 2021 (2018: 18%)

#### **Capital Adequacy**

CAR 2019: 38%, (2018: 35%)

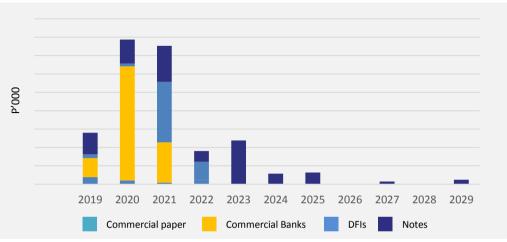
#### **Credit Rating**

- Ba3 (stable) outlook issuer rating affirmed
- Ba2 Corporate Family Rating (CFR) assigned

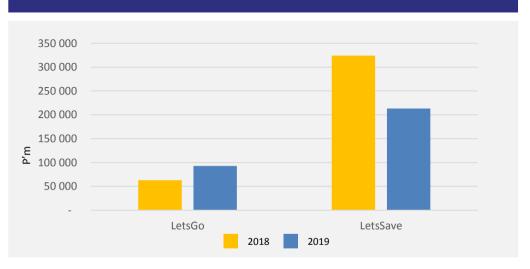
#### **Liquidity Coverage Ratio**

- 36% HY 2019, 35% HY 2018
- liquidity gap < 12 months is positive
- Cash reserves on hand under USD45mn

# **Maturity Profile – Funding Liabilities**



#### **Deposits – Mix and Growth**



# Balance sheet optimization remains the primary objective of the Group's capital position and dividend policy



#### **Regulatory capital**

- Group maintains a CAR which is significantly higher than minimum regulatory capital requirements for regulated entities across all our operations
- New capital requirements introduced in Mozambique, Nigeria and Tanzania

#### **Higher capital vs ROE**


- Letshego has historically been overcapitalized
- The group has been increasing leverage to achieve a more optimal debt:equity ratio
- Long term target equity: total assets 35%

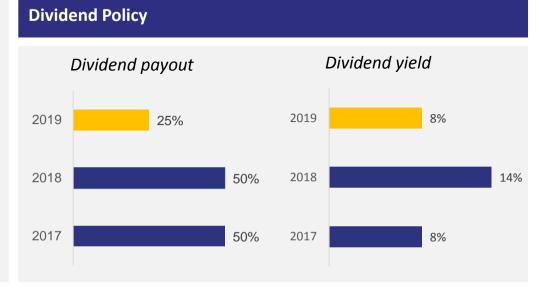
#### **Dividend policy**

- Dividend pay out ratio has been reviewed downward to 25% of PAT
- Reduction aligned to equity growth story
- Dividend yield still at 8% with lower payout ratio

#### **Share buyback**

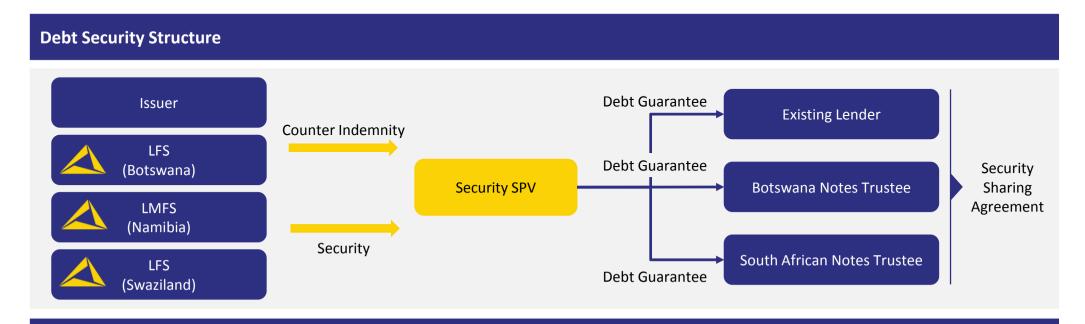
- Mandate renewed by shareholders at AGM held on 24 June
- Cashflows permitting, Letshego may exercise this mandate to buy back shares





# Letshego Holdings continues to comply fully with financial covenants in the Security Sharing Agreement (SSA)





#### LHL Financial Covenant Reporting for the MTN Bond Programme of Letshego Holdings Limited – LHL17,18,19, 26,27,28

	Covenant	Position as at Jun 30, 2017			Position as at Jun 30, 2018			Position as at Jun 30, 2019					
			*	<b>F49</b> %	LHL		*/	<b>F49%</b>	LHL		*/	<b>*</b>	LHL
Bad Debts Ratio	10%	1%	1%	1%	n/a	2%	1%	1%	n/a	1.2%	0.5%	1%	n/a
Cash Collection Ratio	>85%	95%	98%	99%	n/a	98%	95%	92%	n/a	98%	90%	96%	n/a
Capitalisation Ratio	>30%	n/a	n/a	n/a	56%	n/a	n/a	n/a	33%	n/a	n/a	n/a	52%
Secured Property Ratio	<67%	n/a	n/a	n/a	57%	n/a	n/a	n/a	48%	n/a	n/a	n/a	40%

# Implementation of tax structuring and compliance initiatives is progressing well



#### **Key initiatives**

- Management fees: revised recharge model and roll out of new SLA's with subsidiaries
- Intercompany loans, Guarantee Fees and Arrangement Fees: Benchmarking analysis has commenced to determine appropriate pricing
- Advocacy and engagement with revenue authorities in some markets to address transfer pricing issues

#### **Group capital structure optimisation**

 A move to a Mauritius intermediate holding company by subsidiaries is still under consideration and, could have a significant impact on overall withholding tax on dividends and fees

#### **Resolution of tax matters**

#### **Tanzania**

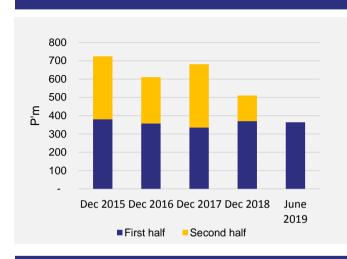
 Ongoing engagement between Group tax advisors and Tanzania Revenue Authority to resolve tax issues

#### Other jurisdictions

 In depth tax health reviews have been undertaken in Botswana, Mozambique, Namibia, Ghana and Rwanda. Other subsidiaries to follow



## Profit after Tax (P'm)



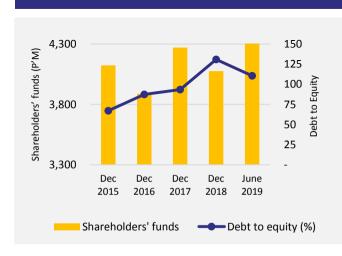
#### Dividends per Share (Thebe)



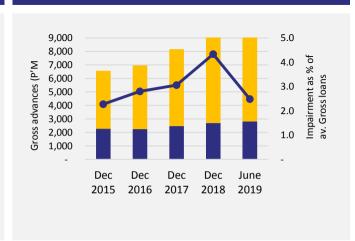
#### **Basic Earnings per Share**



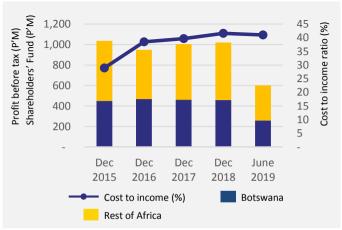
#### **Shareholders' Funds: Debt to Equity**



#### **Gross Advances and Impairment**



# Geographic Diversification PBT and Cost to Income Ratio



### **Disclaimer**



The information herein has been prepared solely for information purposes and does not, nor is it intended to constitute, an offer to buy or sell or a solicitation of an offer to buy or sell any security or instrument or to participate in any particular trading strategy. These materials and all information herein are highly confidential and may not be taken away from any meetings or be distributed, published, reproduced or disclosed (in whole or in part) without the prior written consent of Letshego Holdings Limited ("Letshego"). No representation or warranty, express or implied, can be given with respect to the accuracy, completeness, sufficiency or usefulness of the information, or that any future offer of securities or instruments will conform to the terms hereof. Any such terms will be pursuant to a definitive Programme Memorandum prepared by the issuer ("the Programme Memorandum") which could contain material information not contained herein and to which prospective investors are referred. In the event of such offering, these materials and the information herein shall be deemed superceded and replaced in their entirety by such Programme Memorandum. Any decision to invest in such securities should be made solely in reliance upon such Programme Memorandum. Changes to the assumptions made in this analysis may have a material impact on the returns or results shown by way of example herein. No representation is made that any returns indicated will be achieved or that all assumptions in achieving these returns or results have been considered or stated. Past performance is not necessarily indicative of future results. Accordingly there can be no assurance that future results will not be materially different from these described herein. Price and availability are subject to change without notice. Letshego disclaims any and all liability relating to these materials including without limitation any express or implied representations or warranties for, statements contained in, and omissions from, the information herei

Investors should conduct their own analysis, using such assumptions as they deem appropriate, and should fully consider other available information from Letshego Holdings Limited including the ZAR2.5bn/BWP2.5bn Programme Memorandum, in making an investment decision.

The distribution of these materials and the offer or sale of securities or instruments may be restricted by law. Additionally, transfers of such securities or instruments may be limited by law or the terms thereof. Persons into whose possession these materials come are required to inform themselves of, and comply with, any legal or contractual restrictions on their purchase, holding sale, exercise of rights or performance of obligations under any transaction.

Letshego Holdings Limited (Reg.No. 1998/442) is regulated by Non-Bank Financial Institutions Regulatory Authority ("NBFIRA")